FROST

QUADRA SOAP DISPENSER 4

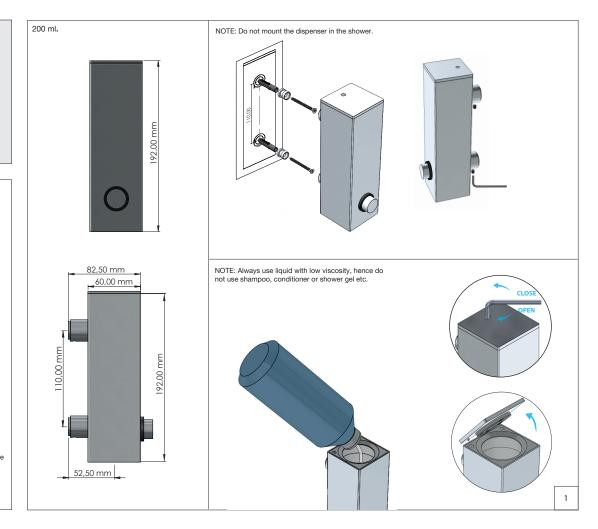
Fitting instruction Montageanleitung Monteringsvejledning Monteringsvägledning Montage hanleiding Manuel de montage



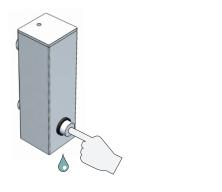
Exclusion of liability

FROST accepts no liability whatsoever for damage to persons or property that occurs or has occurred as a result of improper installation or maintenance, particularly if the safety instructions and other points to note listed are not or have not been observed in full.

Warning and hazard notices Improper mounting or use can lead to accidents and serious injuries.



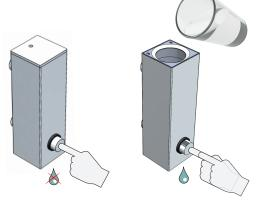




Maintenance Pflege Vedligeholdelse Entretien

Skötsel

Verpleging



MAINTAINING THE DISPENSER

- If the dispenser is not used for a long period of time and becomes clogged.
- Pour ONLY warm water into the dispenser and gently pump it to clear the blockage.
- NEVER try inserting a sharp object e.g. pin into the soap nozzle, which could irreparably damage the pump and void the warranty.
- ONLY clean inside the dispenser with warm water.
- NEVER use solvents or aggressive household cleaners like bleach, acids (e.g. descalers) or ammonia-based bathroom cleaner.
- To clean the outside of the dispenser, use warm soapy water or approved stainless steel cleaners.
- Should brown deposits appear around the lid or pump, remove with a brush or pan cleaning pad and soapy water.
- Hard deposits can be scratched off with your fingernail or a blunt knife.
- It is not exactly rust, and to avoid it, try changing to a milder liquid soap with a neutral PH





Material: Stainless steel, AISI 304 Design: Bønnelycke mdd Manufacturer: FROST A/S

